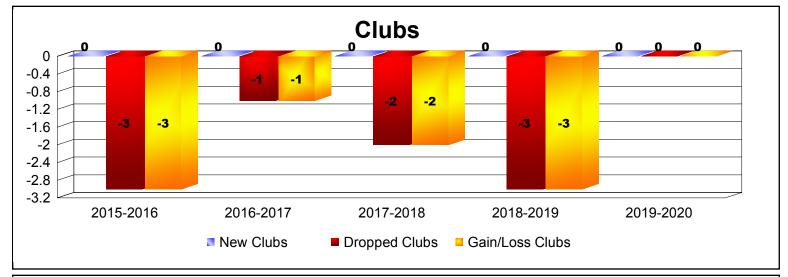
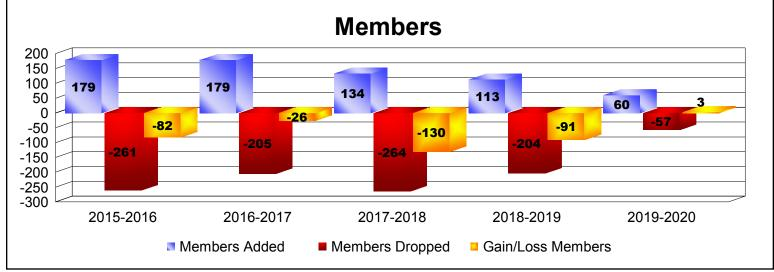
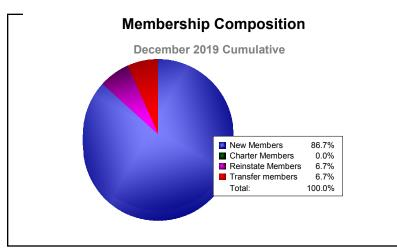
District 330 C

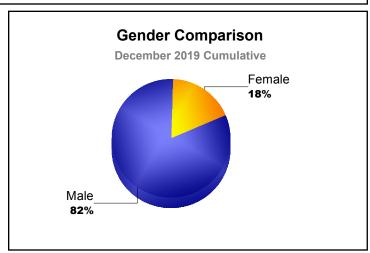
As of December 2019 Cumulative

Year	New Clubs	Dropped Clubs	Gain/ Loss Clubs	New Members	Charter Members	Reinstate Members	Transfer Members	Total Member Added	Total Members Dropped	Gain/ Loss Members
2015-2016	0	-3	-3	173	0	3	3	179	-261	-82
2016-2017	0	-1	-1	172	0	4	3	179	-205	-26
2017-2018	0	-2	-2	98	0	3	33	134	-264	-130
2018-2019	0	-3	-3	106	0	4	3	113	-204	-91
2019-2020	0	0	0	52	0	4	4	60	-57	3
Average	0	-2	-2	120	0	4	9	133	-198	-65









MBR0065 Page 1 of 1 1/6/2020 4:33:21AM